

FLORIDA MACRO & MICRO FAST FACTS

A Quick Dive into the State's Economic & Student Housing Health



MACRO FAST FACTS





FASTEST GROWING POPULATION

Florida has the nation's fastest growing population for the **first time in over 60 years.**



2ND HIGHEST IN JOB GROWTH

Florida has seen **4.8% YoY** job growth between 2021 and 2022, the 2nd highest in the nation, behind Texas and above the national avg. of 2.7%.



850,000+ PROJ. NEW JOBS


The state is projected to add over 850,000 new jobs by 2030, an 8.6% increase from 2022.



4TH LOWEST UNEMPLOYMENT



Despite being the state with the fastest growing population, Florida's December 2022 unemployment rate of 2.5% is the 4th lowest in the nation and below the national avg. of 3.5%.



GREAT WEALTH MIGRATION



In 2020, Florida gained more highearning households than any other state, almost four times more than Texas, which ranked 2nd.





HIGHEST ENROLLMENT IN THE U.S.

Florida had the highest enrollment growth in five years (2018-2022) across all U.S. universities tracked by Axiometrics.



2ND IN STUDENT RENT GROWTH

The state ranks

2nd nationwide in

YoY effective rent
growth & 5th in rent
growth since 2018.
This exceeds the
U.S. avg. by 72%!





HIGH SCHOOL

GRADUATES ON THE RISE

Florida is projected to see a 17.4% increase in high school graduates over the next decade, ranking 3rd across the nation, behind North Dakota and the District of Columbia.





CREDIT HOURS ON A BUDGET

Florida offers the most affordable in-state tuition at \$148 per credit hour which is \$159 per credit hour les



per credit hour less than the national avg.



The Florida Bright
Futures Program
awarded over \$600
million in meritbased scholarships
to Floridians who
attended in-state universities
in academic year 2021/2022.

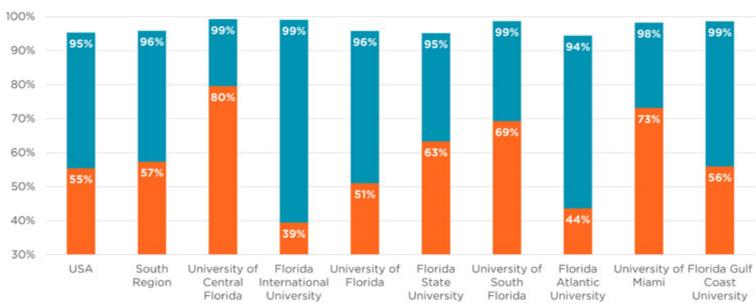


Florida Enrollment & Rental Rates

University / Region	Total Enrollment	1 YR Enrollment Growth	5 YR Enrollment Growth	Average Market \$/Bed	1 YR Growth Average \$/Bed	5 YR Growth Average \$/Bed
University of Central Florida	71,040	1.6%	4.4%	\$839	8.4%	13.6%
Florida International University	57,100	0.7%	11.0%	\$1,037	9.8%	10.4%
University of Florida	56,437	1.2%	8.1%	\$664	3.3%	19.7%
Florida State University	45,768	1.4%	11.6%	\$623	1.4%	14.6%
University of South Florida	43,631	1.3%	0.5%	\$763	10.6%	19.5%
Florida Atlantic University	29,922	1.8%	18.7%	\$1,363	18.4%	23.9%
University of Miami	19,266	0.9%	N/A	\$1,484	12.7%	N/A
Florida Gulf Coast University	16,124	1.2%	7.0%	\$829	6.3%	9.8%
TOTAL/AVG - ALL FLORIDA	339,288	1.3%	7.7%	\$848	7.2%	14.7%
USA				\$842	6.4%	14.8%
South Region				\$732	6.4%	14.6%

Florida Occupancy & Prelease Trends





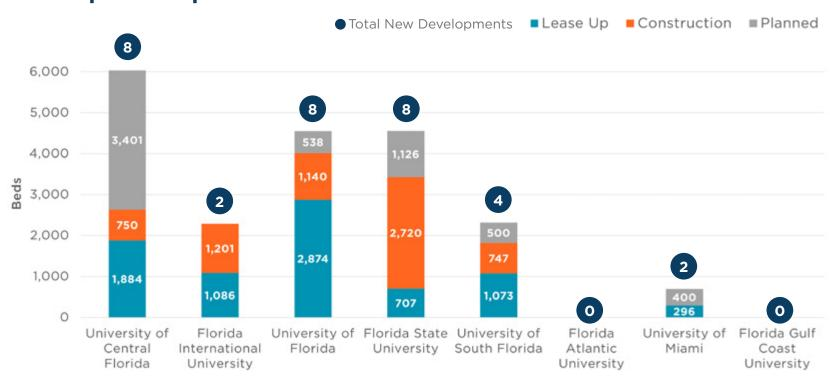
OCCUPANCY COMPARISON

1YR +2.8% +2.5% +0.1% +1.5% +1.9% +3.9% +4.5% +0.5% +5.6% +1.5% 5 YR +3.9% -0.7% N/A +4.4% +1.4% +1.1% +9.0% +0.2% +11.2% +3.1%

PRELEASE COMPARISON

1 YR +13.6% +7.7% +22.8% +3.2% +2.7% +3.6% +9.3% +3.3% +2.9% +10.7% 5 YR +7.3% +10.0% +15.2% +10.8% +1.5% +17.6% +27.2% +21.1% N/A +11.0%

Development Pipeline



Cushman & Wakefield Research & Student Housing Capital Markets